



PTEXIM CORP

Yearly Report

2025

Black Pepper, Cassia Cinnamon,
Star Aniseed, Ginger



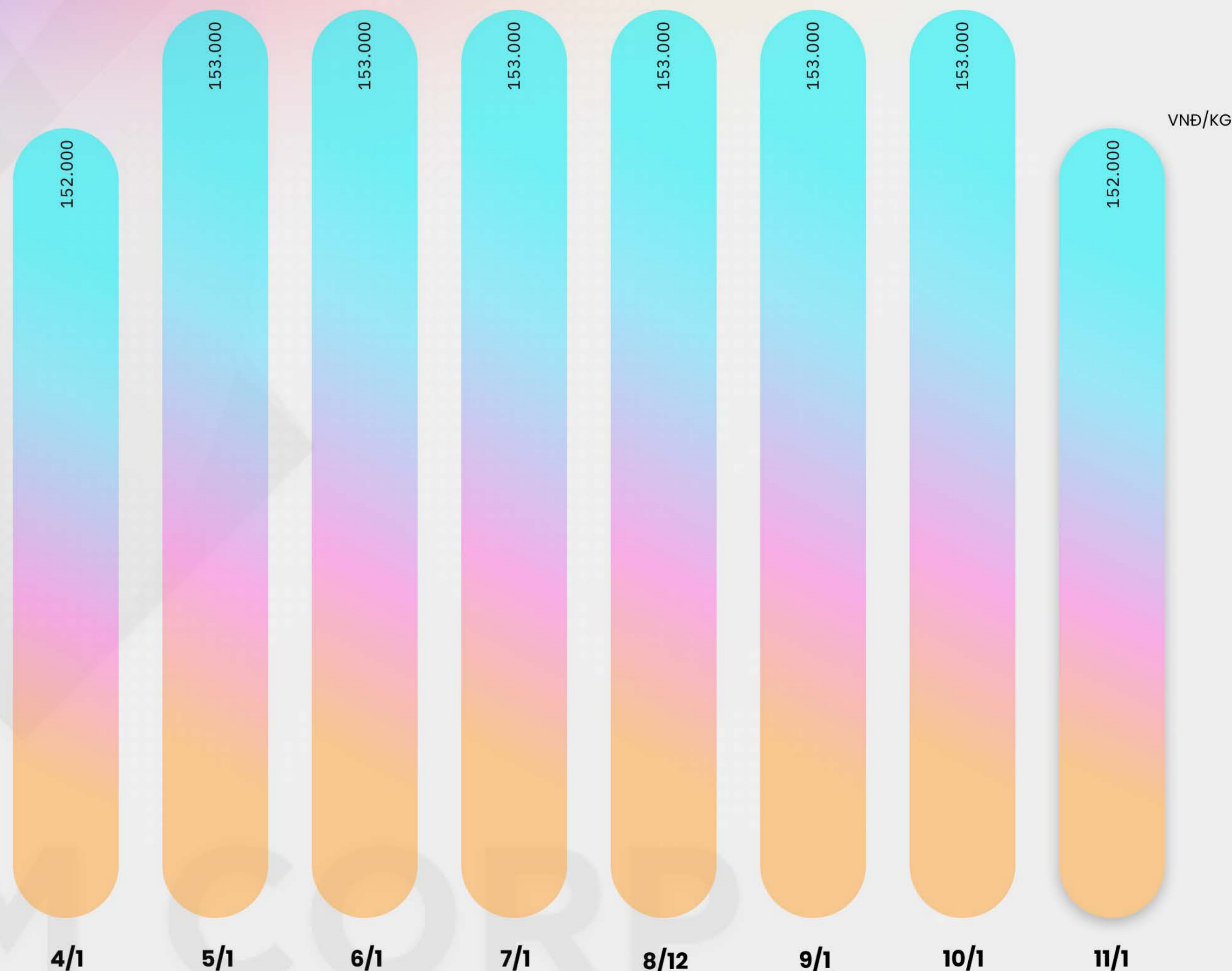
UEBT
SOURCING
WITH RESPECT



#2 Weekly Insights



1. Pepper prices saw a slight increase last week, rising from 152,000 VND to 153,000 VND, a 0.65% increase.
2. Better demand in markets such as China and the USA, especially for orders for delivery in 2026 and 2027.
3. Other markets such as the EU, the Middle East, and Africa were relatively quiet.



2026

FROM Jan 2025 – 11 Jan 2026

unchanged

Vietnam Black Pepper Price Chart

VND/kg

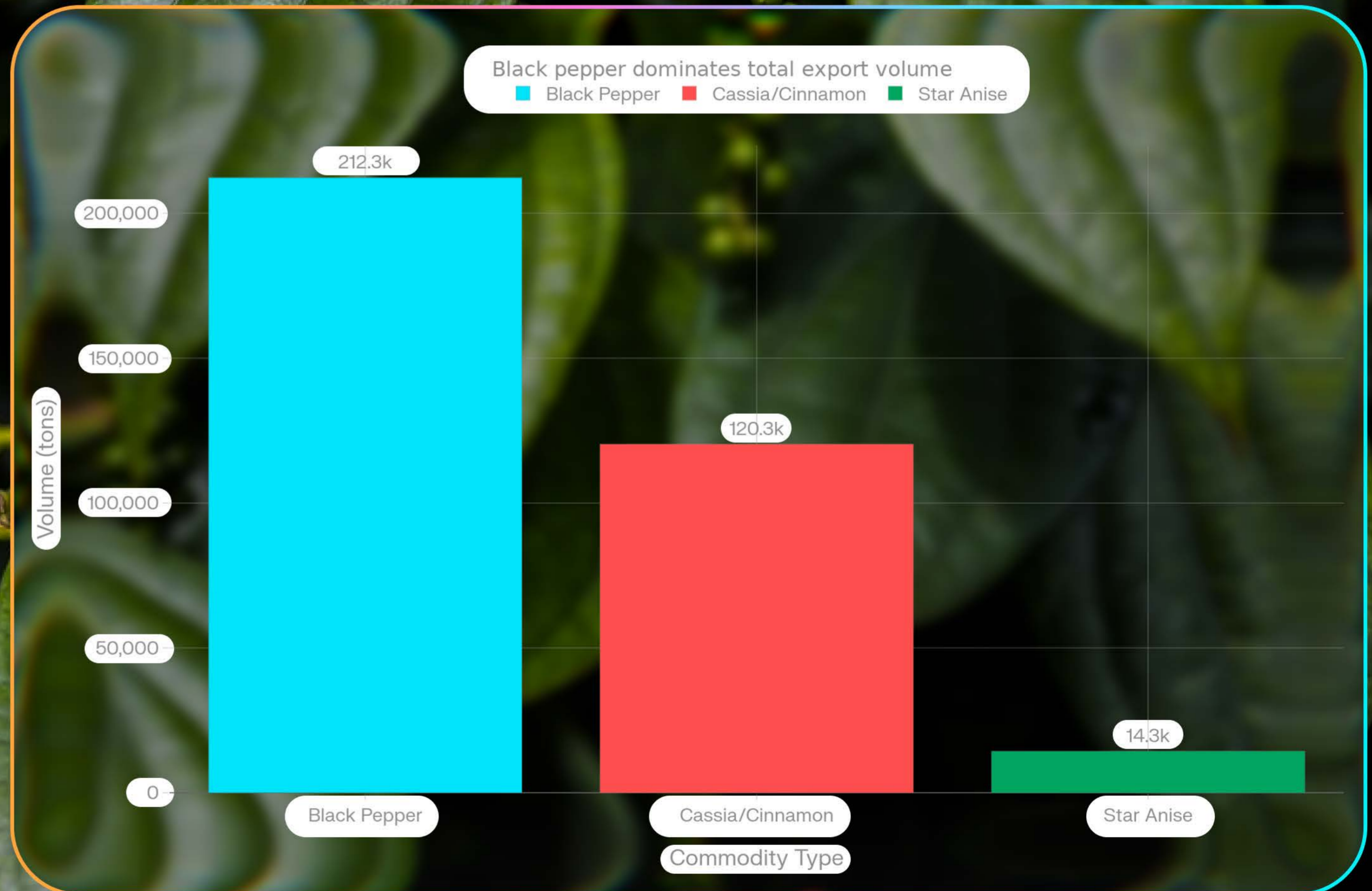
The price of pepper
has decreased from
152,000 VND on
January 1, 2025, to
152.000 VND on
January 11, 2026,
price is unchanged
in last 1 year.



Vietnam Spice Export Volume by Spices 2025

Vietnam's Record-Breaking Spice Year in 2025

Vietnam achieved unprecedented export success in 2025, driven by strong global demand and favorable pricing conditions. The spice industry exported over 346,000 metric tons of combined black pepper, cassia, and star anise, generating approximately \$2.1 billion USD in total export value.



December 2025 Black Pepper Exports Insight

According to VPSA statistics, in December 2025, Vietnam exported 22,473 tons, including 19,380 tons of black pepper and 3,093 tons of white pepper. Total export value reached US\$146.4 million , with black pepper accounting for US\$119.8 million and white pepper for US\$26.6 million. Compared to November, export volume increased by 20.9% and value increased by 20.5%. Compared to the same period in December 2024, export volume increased by 47.2% and value increased by 45.5%. The average export price of black pepper in December was US\$6,485/ton, and white pepper was US\$8,565/ton, a decrease of 0.5% for black pepper but an increase of 6.1% for white pepper compared to the previous month.



22,473 MT

Export

Icon of a building with a flag on top.

146.4 Mil \$


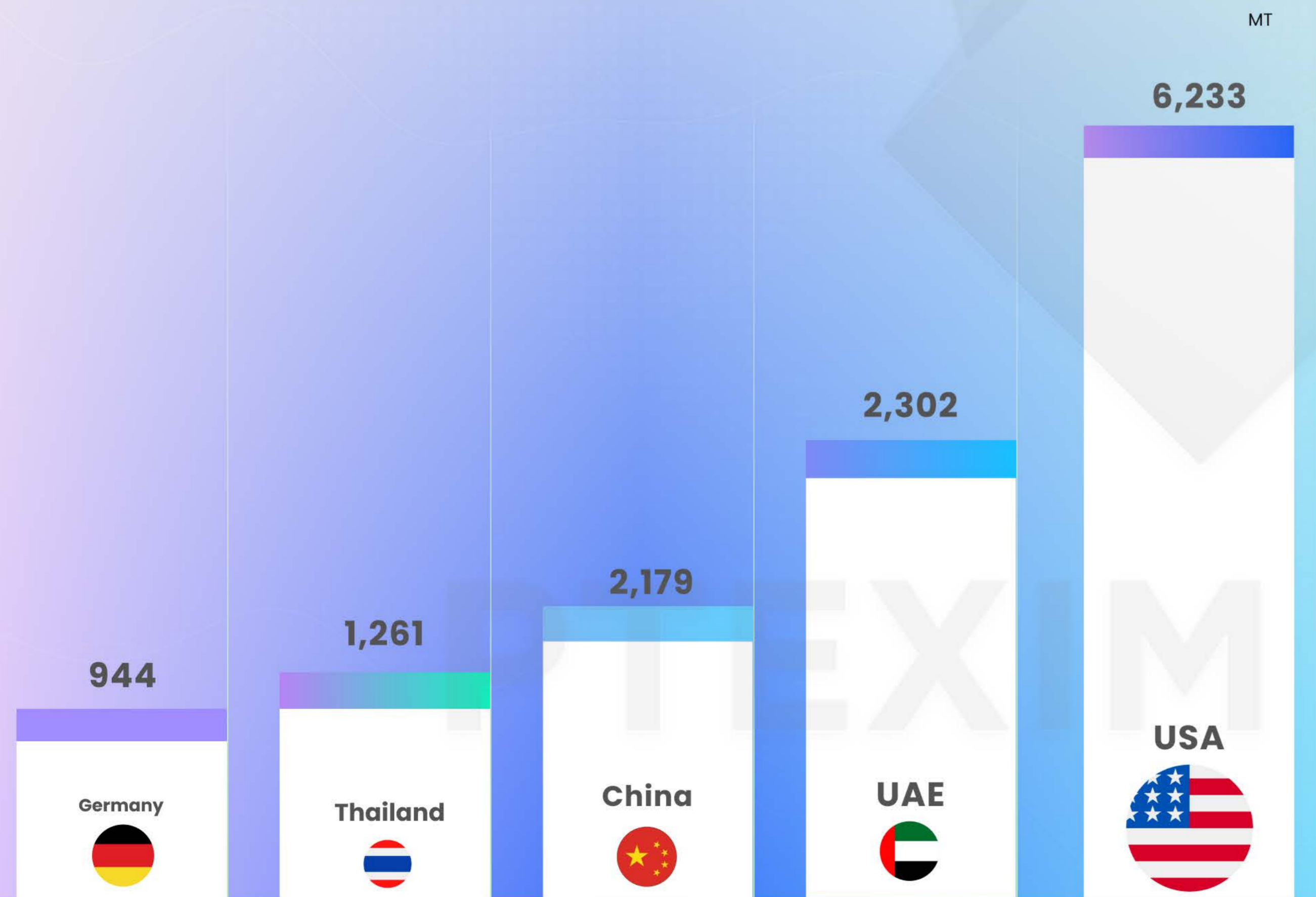
Turnover

↑ + **47.2%**
Change
volume Y.O.Y
vs Dec 2024



TOP EXPORT MARKETS

December 2025



The United States continued to be the largest export market for Vietnamese pepper, accounting for 27.7% with 6,233 tons, an increase of 35.9% compared to November 2025. Following the US were: UAE with 2,302 tons, China with 2,179 tons, Thailand with 1,261 tons, and Germany with 944 tons.

12 Months 2025 Black Pepper Exports Insight

According to preliminary statistics from VPSA, in 2025 Vietnam exported 247,482 tons pepper, including 212,279 tons of black pepper and 35,203 tons of white pepper. Total export value reached US\$1,661.6 million, with black pepper accounting for US\$1,368.8 million and white pepper for US\$288.8 million. Compared to 2024, export volume decreased by 1.2%, equivalent to 3,118 tons; however, export value increased by 26.0% (+US\$343.4 million), marking the highest export value ever recorded for Vietnam's pepper industry. The average export price of black pepper in 2025 is projected to reach US\$6,607/ton, and white pepper US\$8,629/ton, representing increases of 36.2% for black pepper and 33.6% for white pepper respectively compared to the previous year.



247,482 MT

Export

↓ 1.2% vs 2024



247,482 MT

Export

↓ 1.2% vs 2024



\$1,661.6_M
Turnover
Historic High



\$1,661.6_M
Turnover
Historic High



\$1,661.6_M
Turnover
Historic High



Avg Black Pepper Price
\$6,607 per ton
↑ 36.2% vs 2024


Avg Black Pepper Price
\$6,607 per ton
↑ 36.2% vs 2024

Avg Black Pepper Price
\$6,607 per ton
↑ 36.2% vs 2024

Avg Black Pepper Price

\$8,629 per ton

↑ 33.6% vs 2024




A bar chart with four bars of increasing height, with an upward-pointing arrow to the right, indicating a price increase.

Avg Black Pepper Price

\$8,629 per ton

↑ 33.6% vs 2024




A bar chart with four bars of increasing height, with an upward-pointing arrow to the right, indicating a price increase.

Avg Black Pepper Price

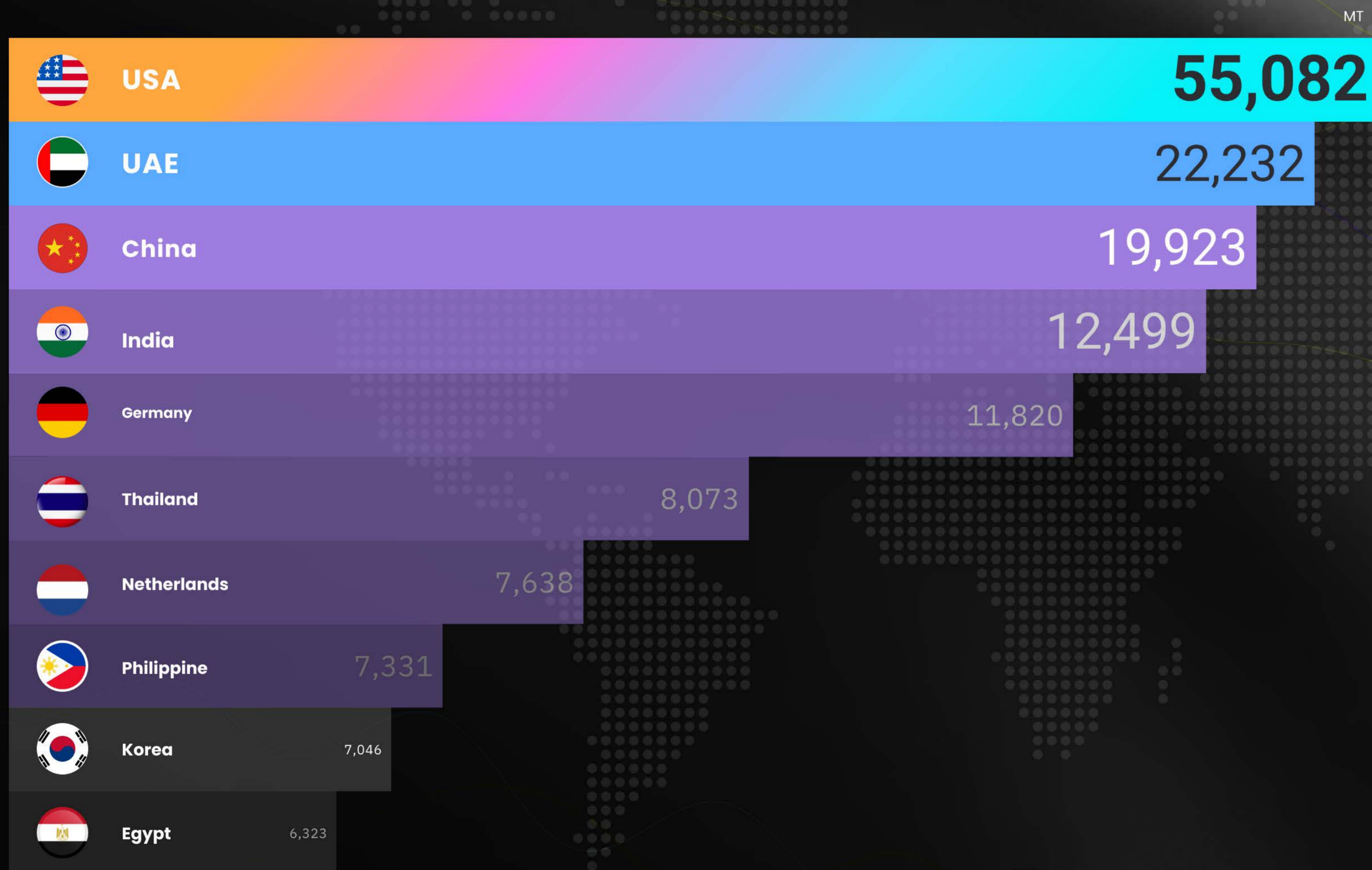
\$8,629 per ton

↑ 33.6% vs 2024



A bar chart with four bars of increasing height, with an upward-pointing arrow to the right, indicating a price increase.

TOP 10 EXPORT MARKETS | 12 Months 2025



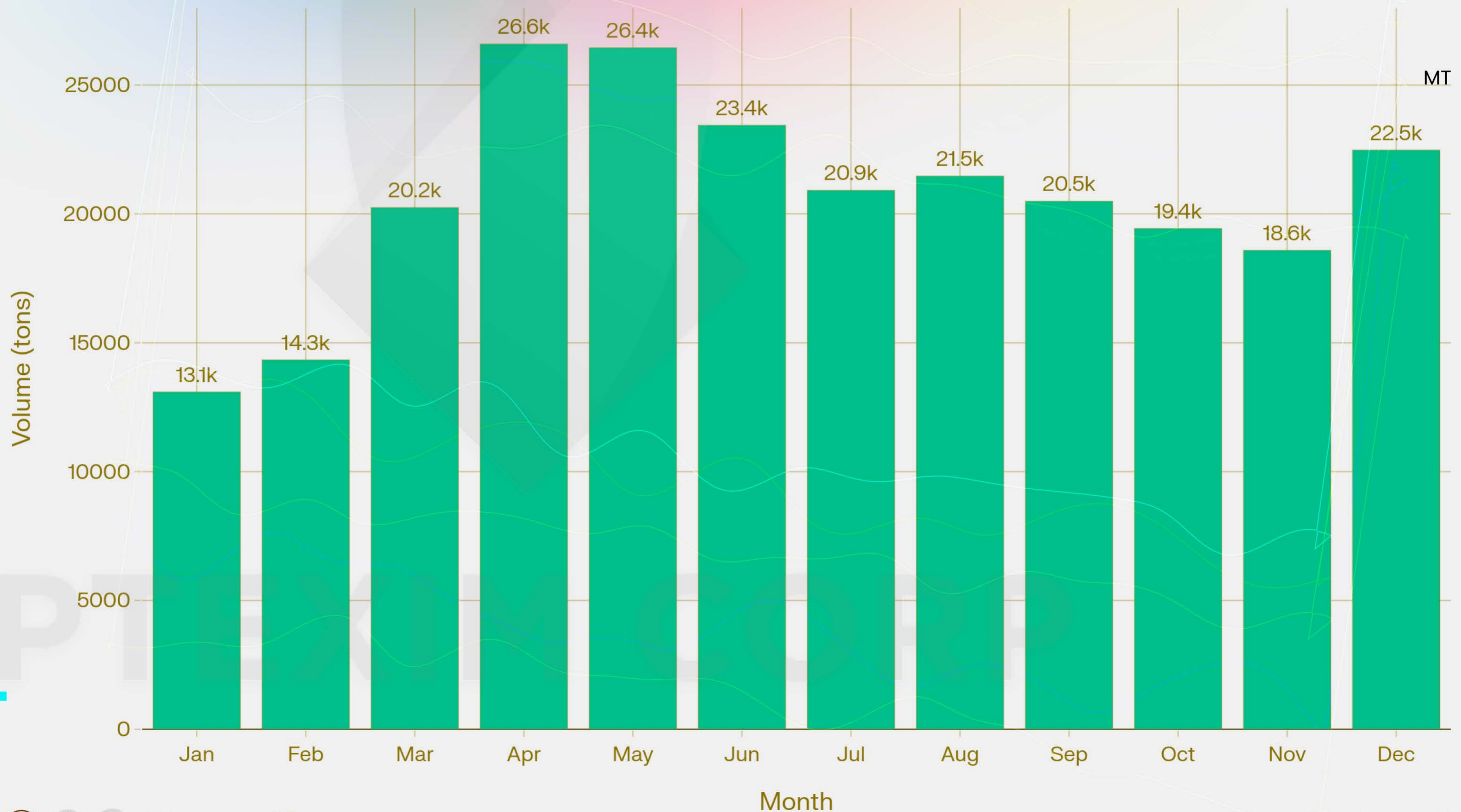
The United States continued to be Vietnam's largest pepper export market in 2025, reaching 55,082 tons, accounting for 22.3% and decreasing by 23.8% compared to the previous year. Following the US were the UAE with 22,232 tons, accounting for 9.0%, an increase of 35.6%; China with 19,923 tons, accounting for 8.1%, an increase of 88.0%; India with 12,499 tons, accounting for 5.1%, an increase of 17.7%; and Germany with 11,820 tons, accounting for 4.8% and decreasing by 18.9% compared to last year.



12
Months
2025
INSIGHT

Vietnam Black Pepper Exports Peak in Spring (2025)

Exports reached 26.6k tons in April before stabilizing

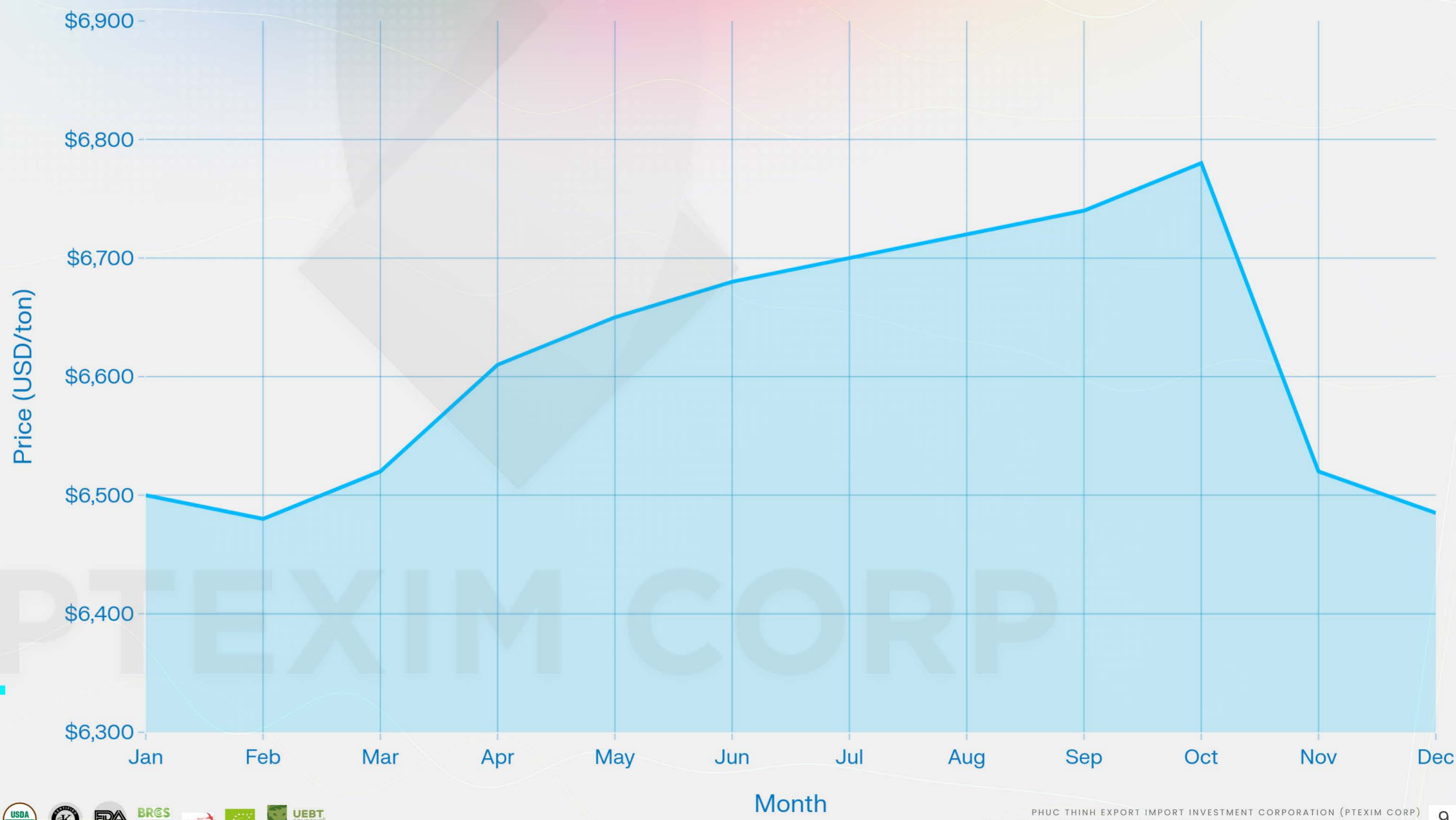




12
Months
2025
INSIGHT

Black Pepper Prices Rise Then Decline (2025)

Prices peaked in October before dropping sharply





Vietnam Black Pepper Export Markets (2025)

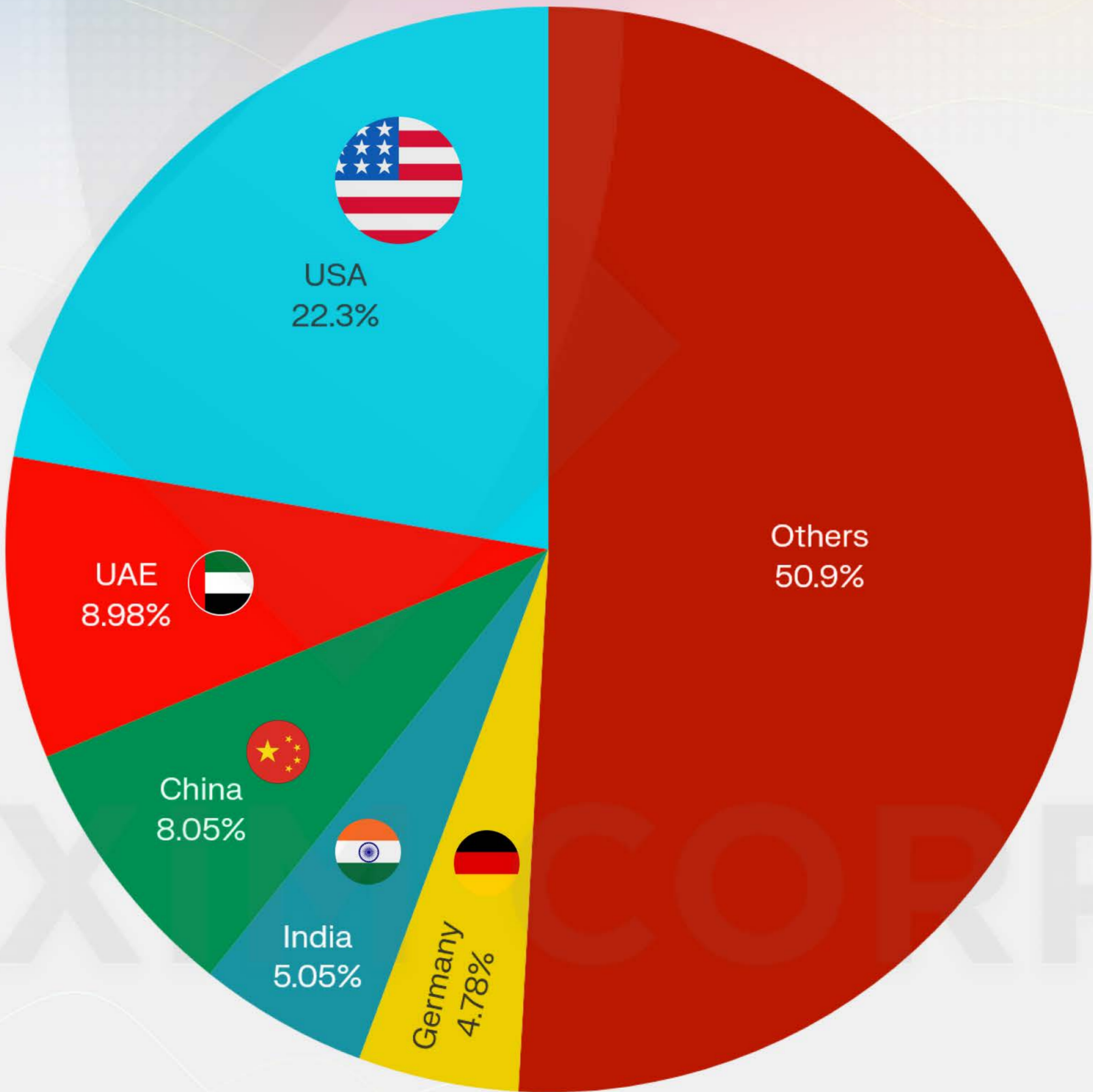
USA dominates with 22% share of total exports

12

Months

2025

INSIGHT

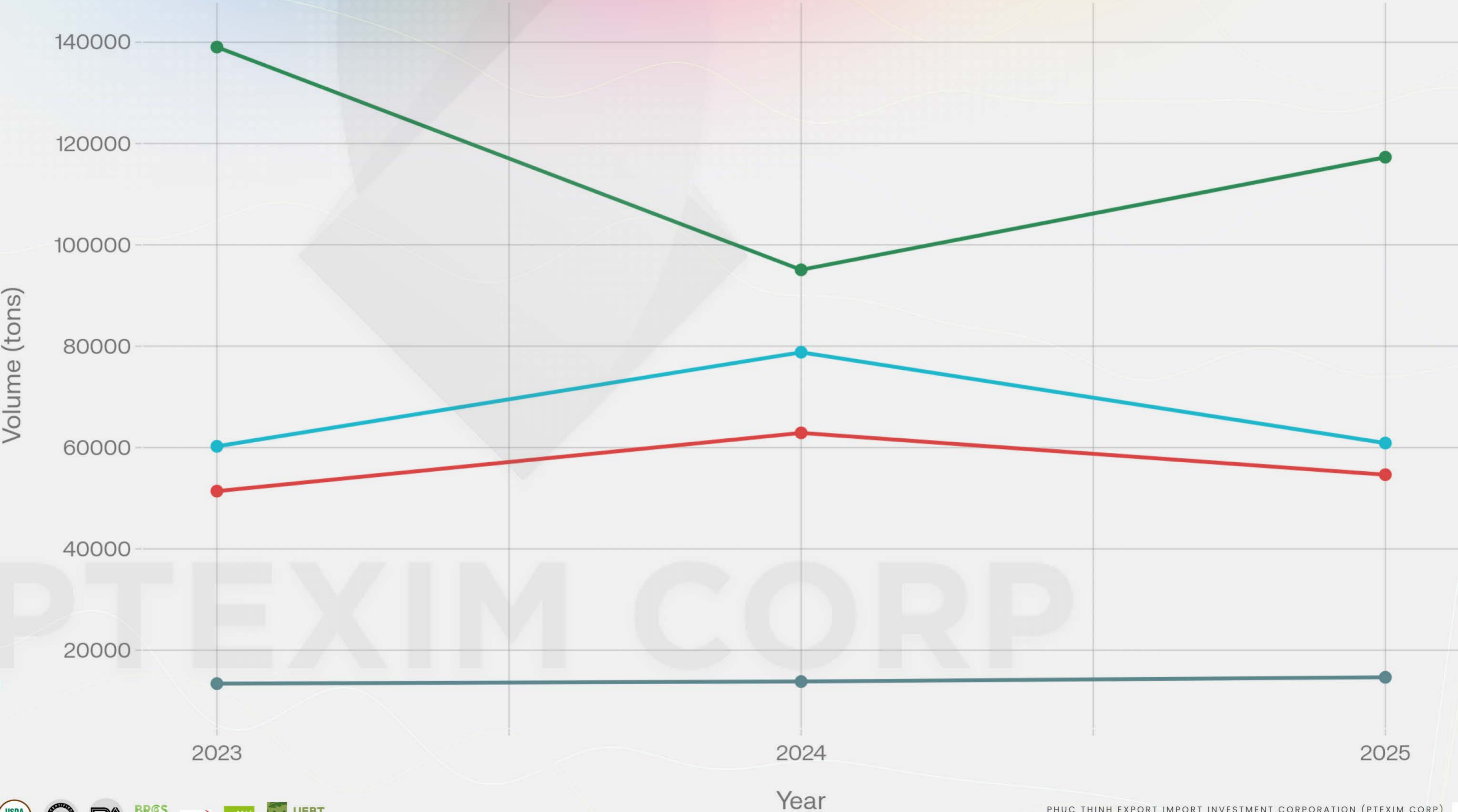


- Others
- USA
- UAE
- China
- India
- Germany

Vietnam Pepper Exports by Continent (2023-2025)

Asia dominates despite 2024 decline, Americas shows volatility

Americas Europe Asia Africa



12
Months
2025
INSIGHT

Sankey Chart

Black Pepper Worldwide

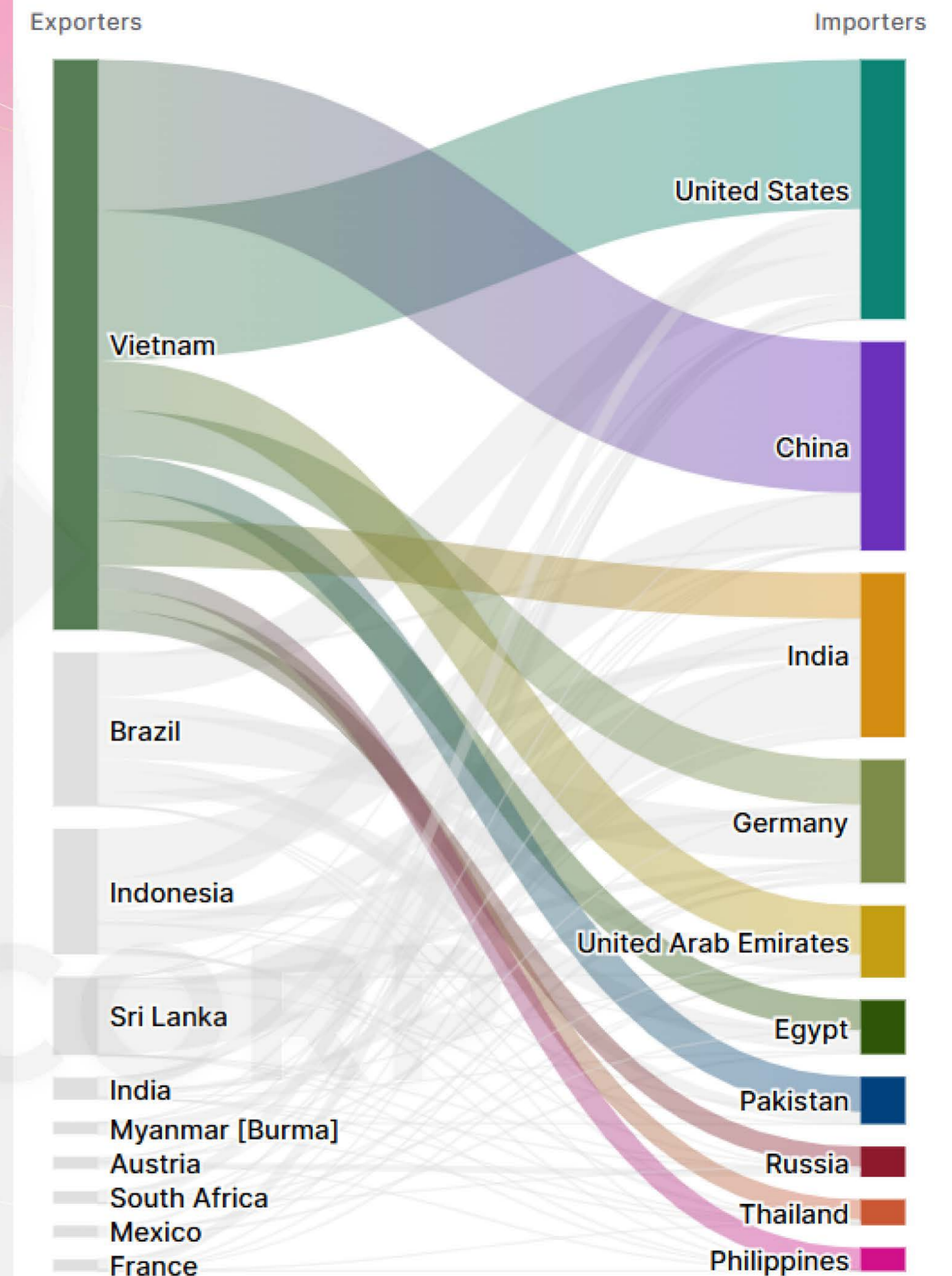
12

Months

2025

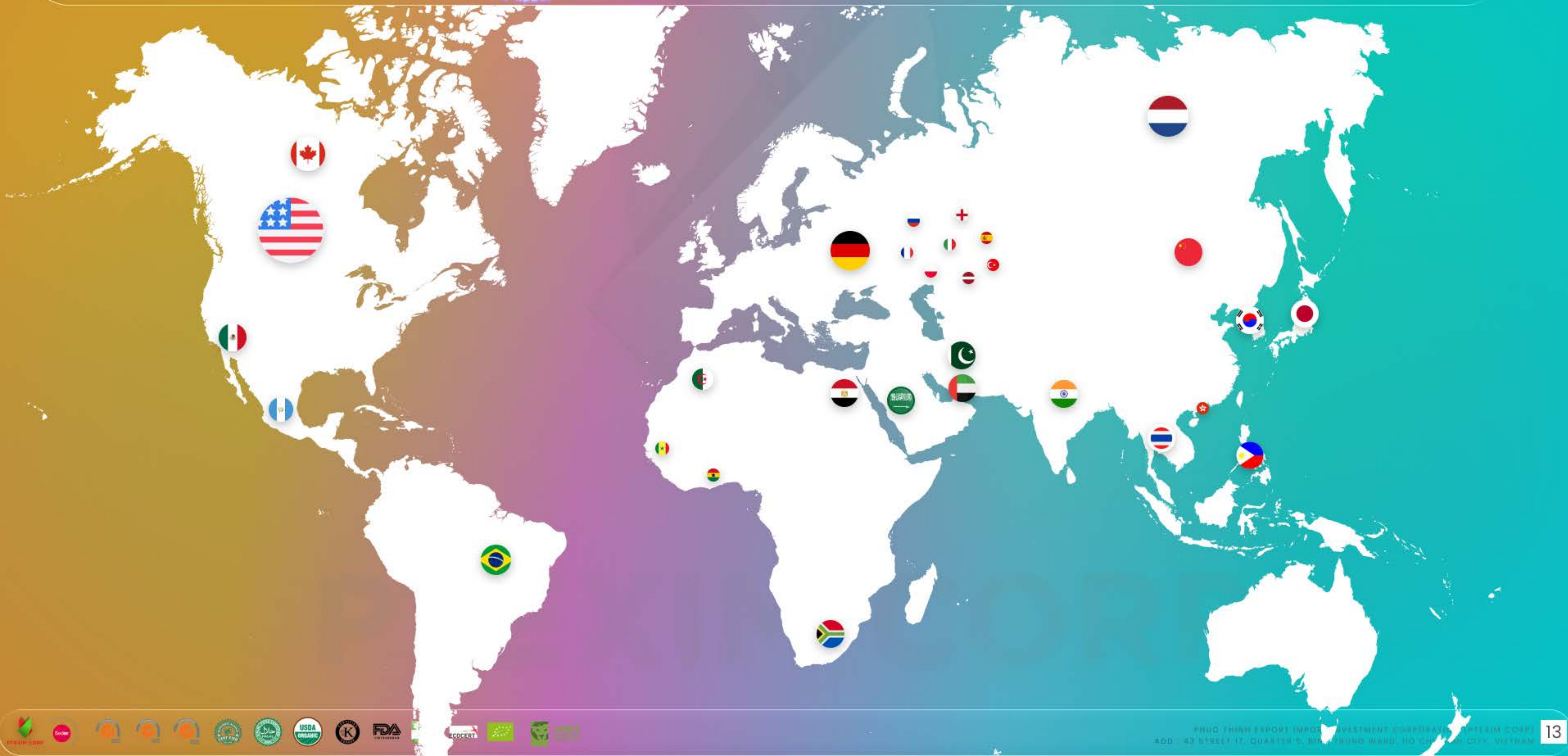
INSIGHT

Rank of competitive black pepper exporting countries by trade value. The values are the sums of exports to countries that export to the same countries as Vietnam, not the total export values per country.

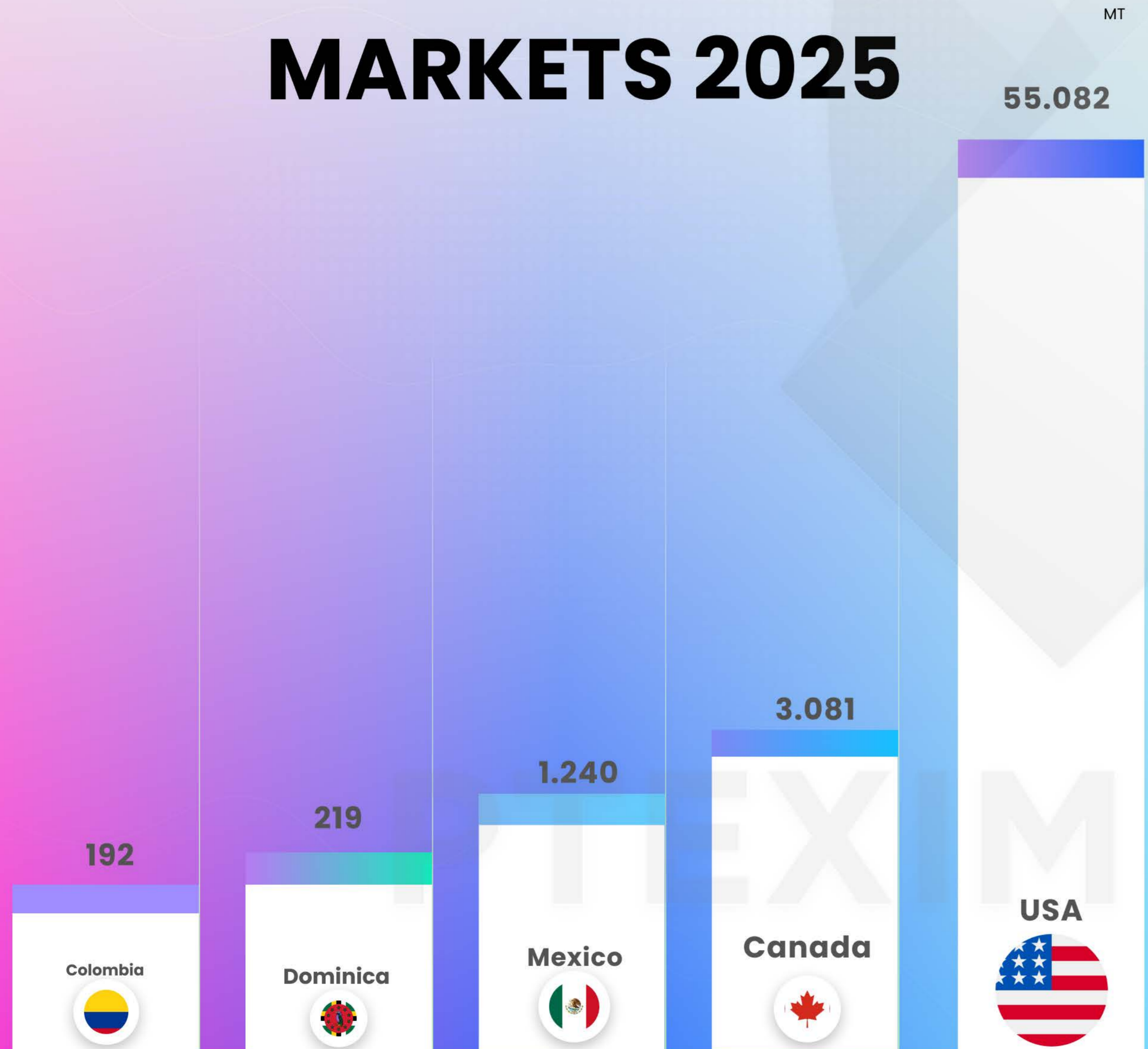


Yearly 2025

Importer From Vietnam



TOP 5 EXPORT MARKETS 2025

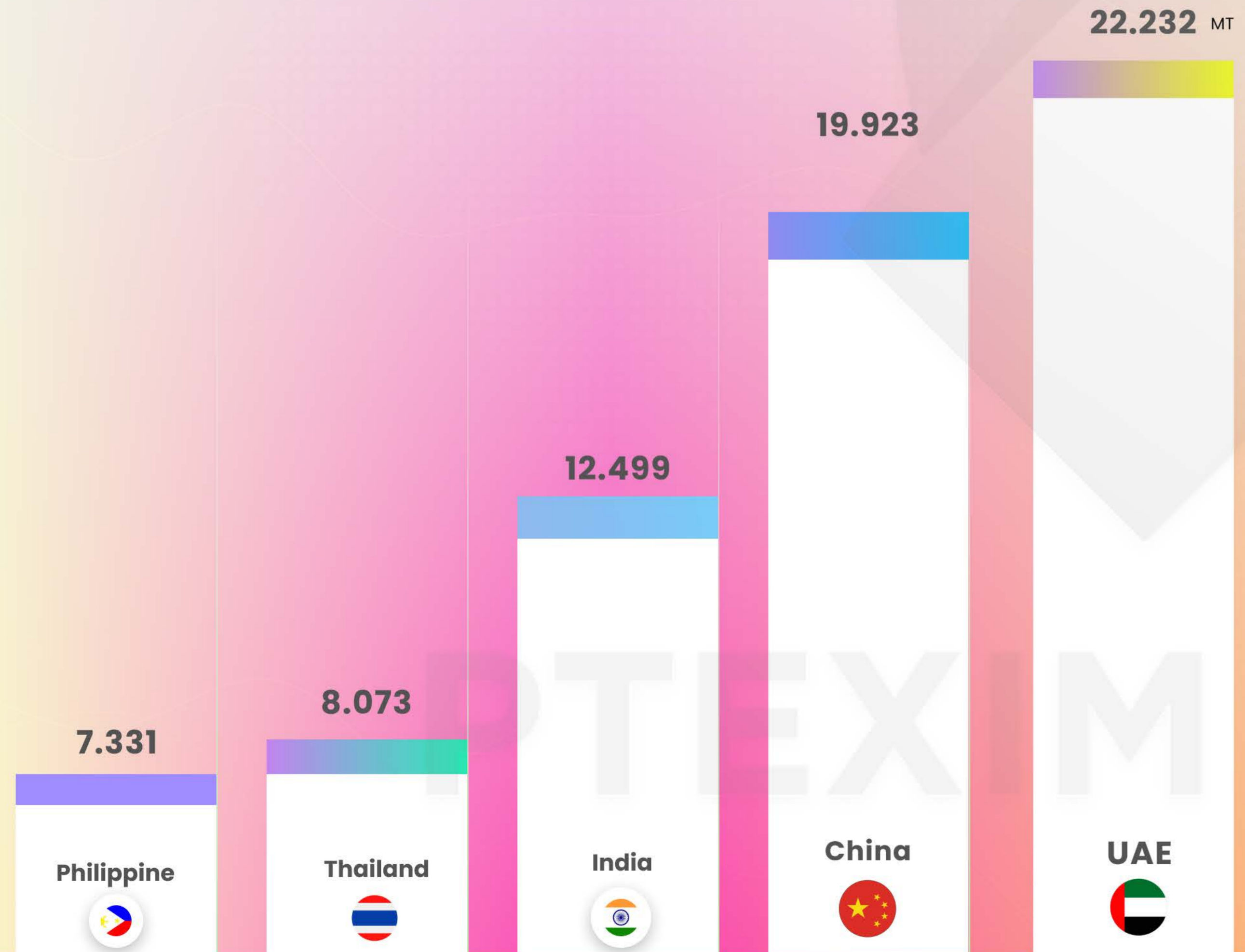


USA



The United States continued to be Vietnam's largest pepper export market in 2025, reaching 55,082 tons, accounting for 22.3% and decreasing by 23.8% compared to the previous year.

TOP 5 EXPORT MARKETS 2025

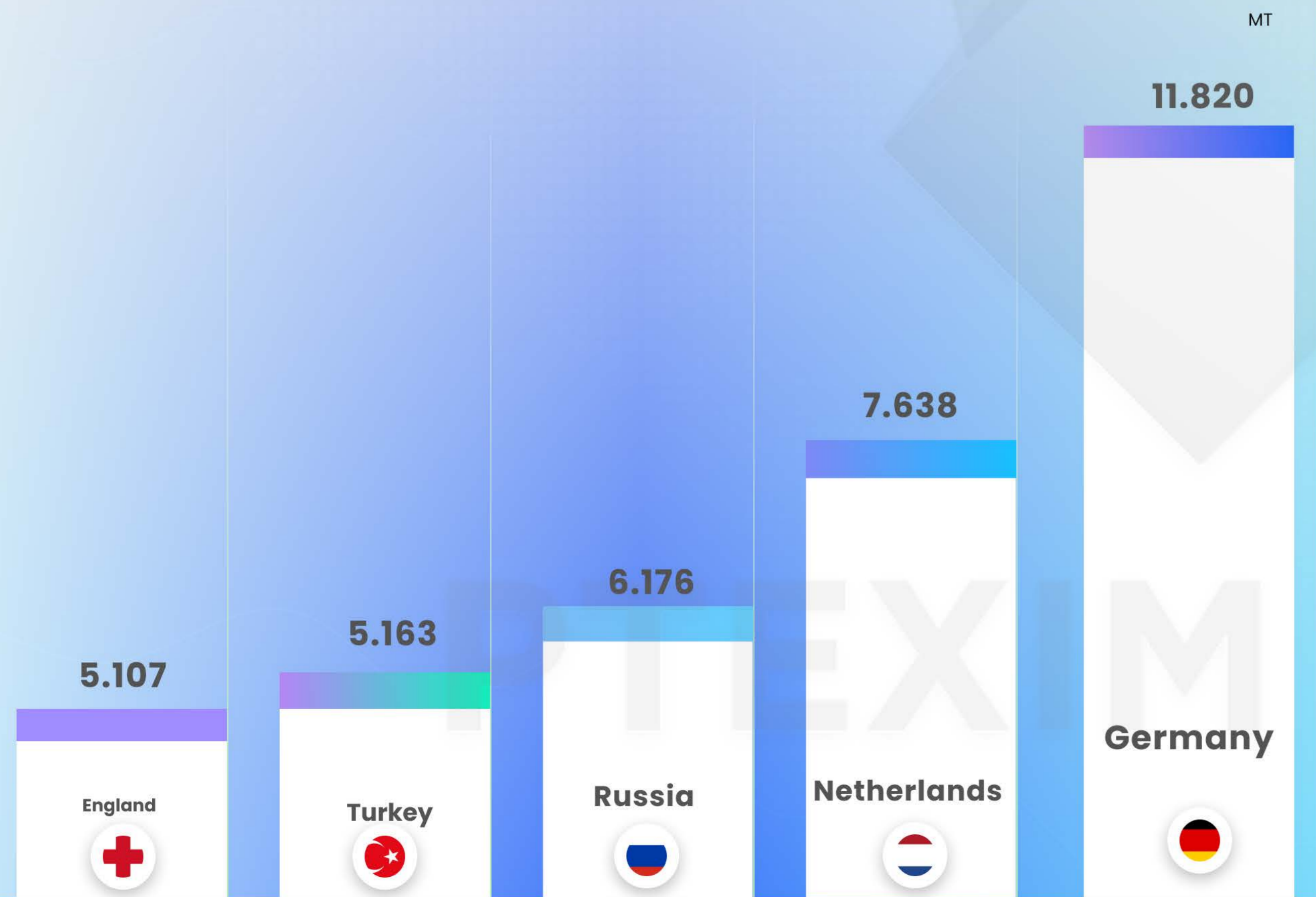


ASIA




Following the US were the UAE with 22,232 tons, accounting for 9.0%, an increase of 35.6%; China with 19,923 tons, accounting for 8.1%, an increase of 88.0%; India with 12,499 tons, accounting for 5.1%, an increase of 17.7%

TOP 5 EXPORT MARKETS 2025



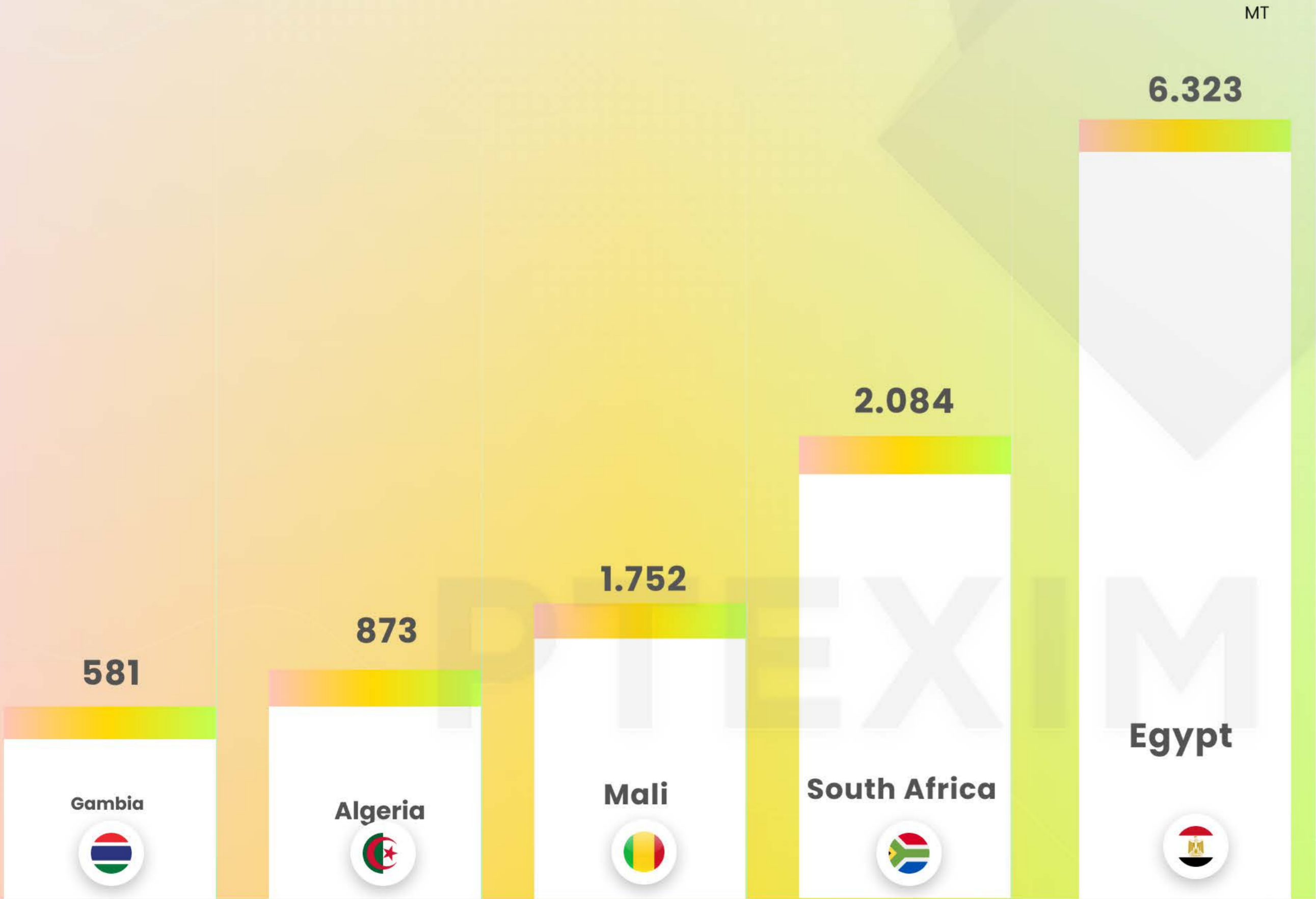

EUROPE



Germany with 11,820 tons, accounting for 4.8% and decreasing by 18.9% compared to last year.

TOP 5 EXPORT MARKETS 2025

AFRICA



Africa with 14.642 tons, accounting for 6% and increasing by 6.0% compared to last year.



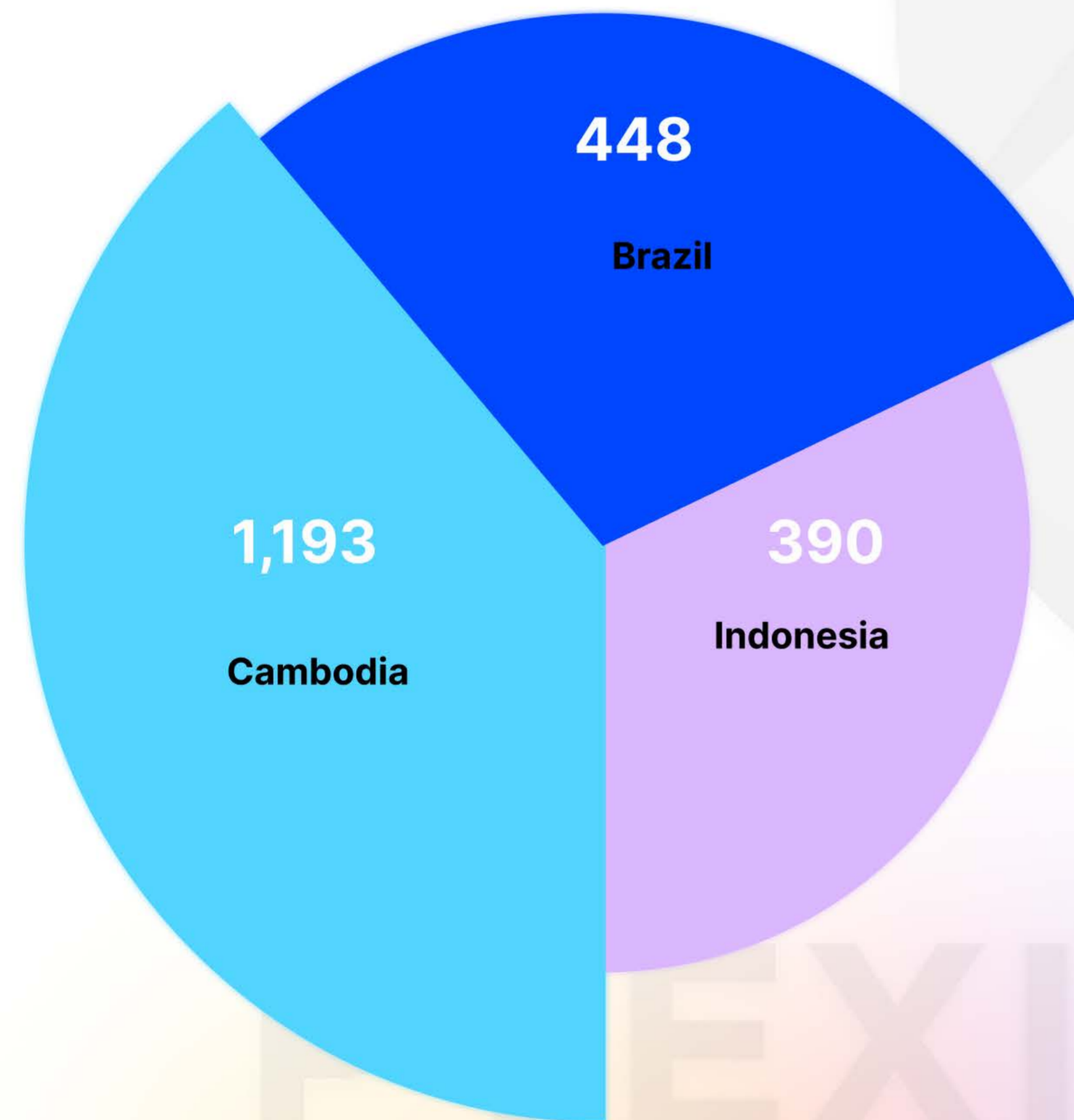
BLACK PEPPER

IMPORT

DYNAMICS

TO VIETNAM

PEPPER IMPORTING IN DECEMBER 2025

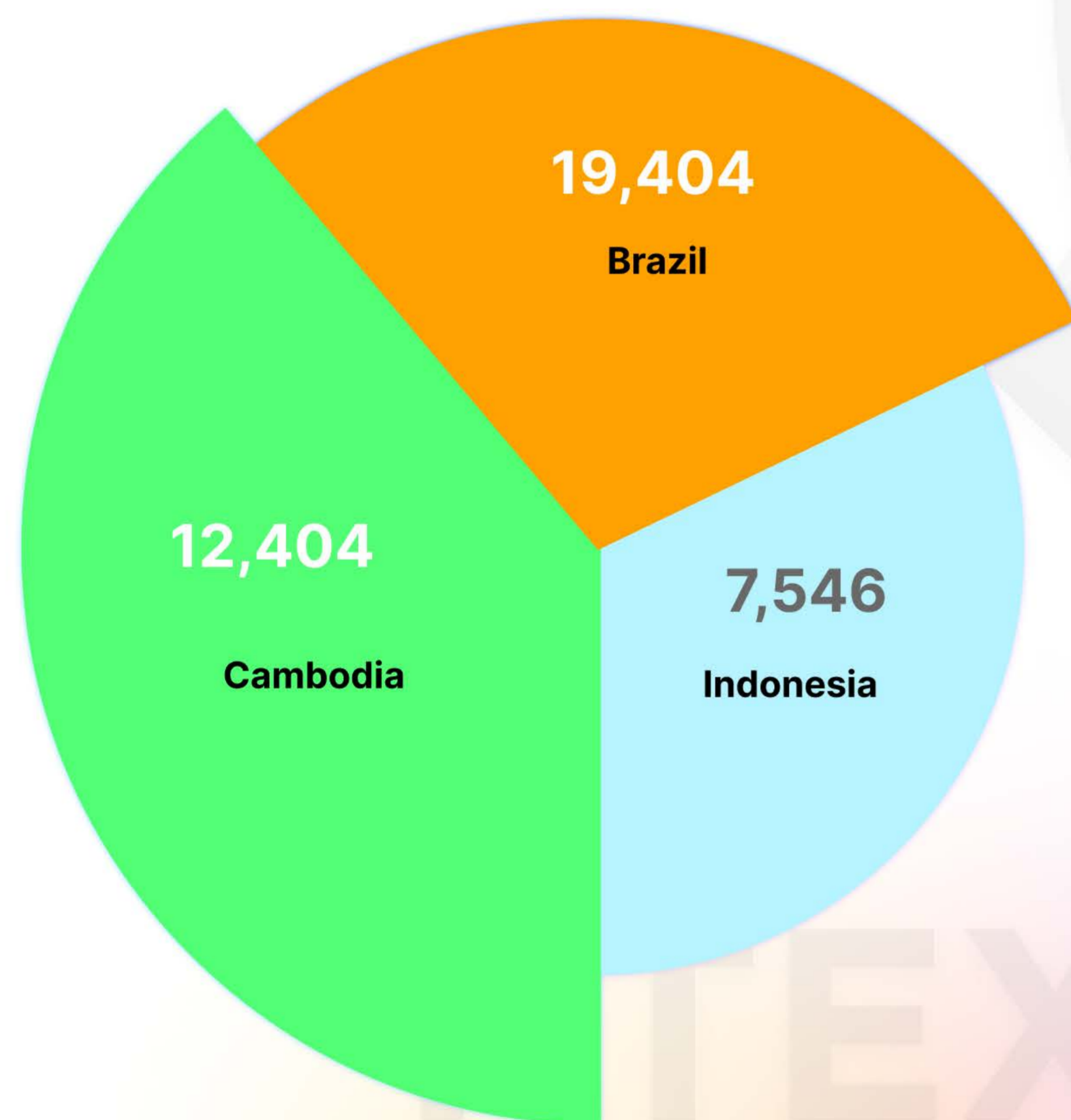


Black pepper
Import

2,446 MT

According to preliminary statistics from VPSA, in December 2025, Vietnam imported 2,446 tons of various types of pepper, worth 14.2 million USD, including 2,081 tons of black pepper and 365 tons of white pepper. Cambodia, Brazil, and Indonesia were the three largest suppliers of pepper to Vietnam, with 1,194 tons, 448 tons, and 390 tons respectively.

PEPPER IMPORTING IN 2025

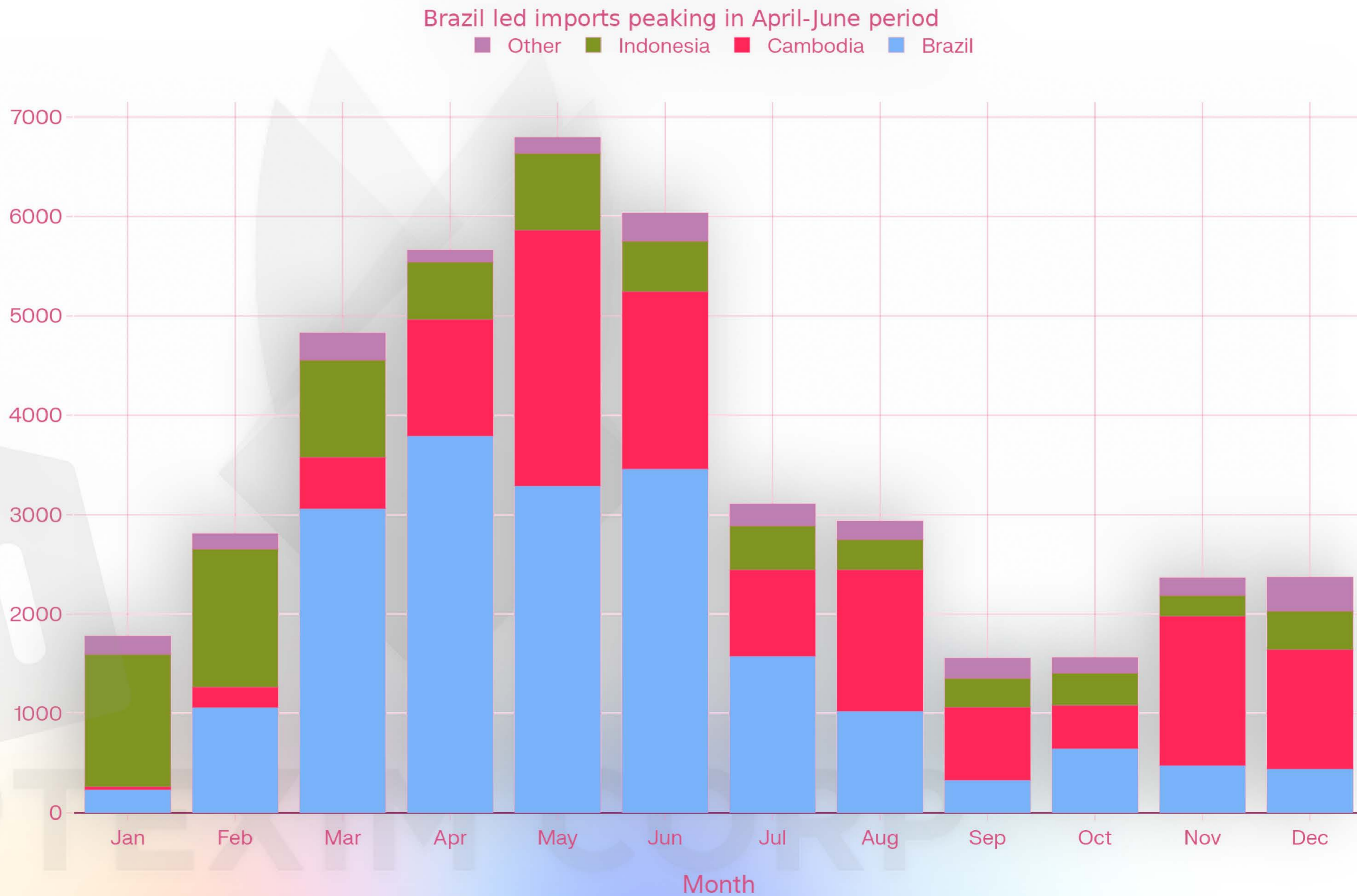


**Black pepper
Import**

42,688 MT

According to preliminary statistics from VPSA, in 2025, Vietnam imported 42,688 tons of pepper, with a total import value of US\$266.2 million, including 36,626 tons of black pepper and 6,062 tons of white pepper. Compared to 2024, the import volume increased by 16.2%; the import value increased by 51.1%, and compared to 2023, the import volume increased by 60.9%. Brazil was the largest supplier of pepper to Vietnam in 2025, reaching 19,404 tons, an increase of 103.0% compared to the previous year and accounting for 45.5% of the market share. This was followed by Cambodia with 12,404 tons, an increase of 82.5%, accounting for 29.1% of the market share, and Indonesia with 7,546 tons, a decrease of 56.1% and accounting for 17.7% of the import market share.

PEPPER IMPORT SOURCES JAN-DEC 2025






5% VAT REDUCTION BOOSTING AGRICULTURAL EXPORTS



**5% VAT REDUCTION
BOOSTING AGRICULTURAL EXPORTS**



1. OFFICIAL VAT REMOVAL POLICY



1. OFFICIAL VAT REMOVAL POLICY

2. SUPPLIER IMPETUS & STRATEGY



2. SUPPLIER IMPETUS & STRATEGY

3. INCREASED INVENTORY & PROCESSING



3. INCREASED INVENTORY & PROCESSING

4. BOOSTED SALES & EXPORT EXODUS



4. BOOSTED SALES & EXPORT EXODUS

FLOW CHART: THE REMOVAL OF 5% DOMESTIC VAT DRIVES VIETNAMESE SUPPLIERS TO ACCUMULATE STOCK AND ACCELERATE AGRICULTURAL EXPORTS WORLDWIDE

Vietnamese Tax Regulation Updates

VAT treatment of pepper exports has evolved significantly in 2025. Here's the timeline of changes

affecting your export costs:



Before 01 Jul 2025

VAT Rates (Previous)

- Whole Pepper: 0%
- Processed/Grinded Pepper: 8%



01 Jul - 31 Dec 2025

VAT Rates (Mid-Year Change)

- Whole Pepper: 5%
- Processed/Grinded Pepper: 8%



From 01 Jan 2026

VAT Rates (New - Effective 2026)

- Whole Pepper: 0% ✓ (Restored)
- Processed/Grinded Pepper: Under Discussion (TBD)

Vietnamese Tax Regulation Updates

💡 Strategic Opportunity

The restoration of 0% VAT on whole pepper effective 01 Jan 2026 improves cost competitiveness. Importers should monitor final guidance on processed pepper VAT status, as this could significantly impact sourcing decisions.

BOOSTING AGRICULTURAL EXPORTS



5%  **VAT**
REDUCTION

GOLD PRICE IMPACT ANALYSIS ON BLACK PEPPER MARKET

Key Message: Gold prices surged over 60% in 2025, creating inflationary pressure and directly impacting black pepper production costs and prices. 2026 is forecasted to continue this upward trend with significant volatility.

Current Gold Price

\$4,387

USD/ounce

2025 Growth

+60%

Historic record

End 2026 Forecast

\$4,900

Goldman Sachs

Vietnam Pepper Export

+14%

Year 2025

INFLATION & GOLD'S "BAROMETER" ROLE

Deep Impact: Inflation reduces purchasing power, pushing commodity prices up to compensate, but can lead to recession if inflation becomes too high and consumer demand decreases. Farmers may reduce production or switch to other crops, making global supply (already down 7.8% in 2025) even tighter, creating upward price pressure.

INFLATION & GOLD'S BAROMETER ROLE

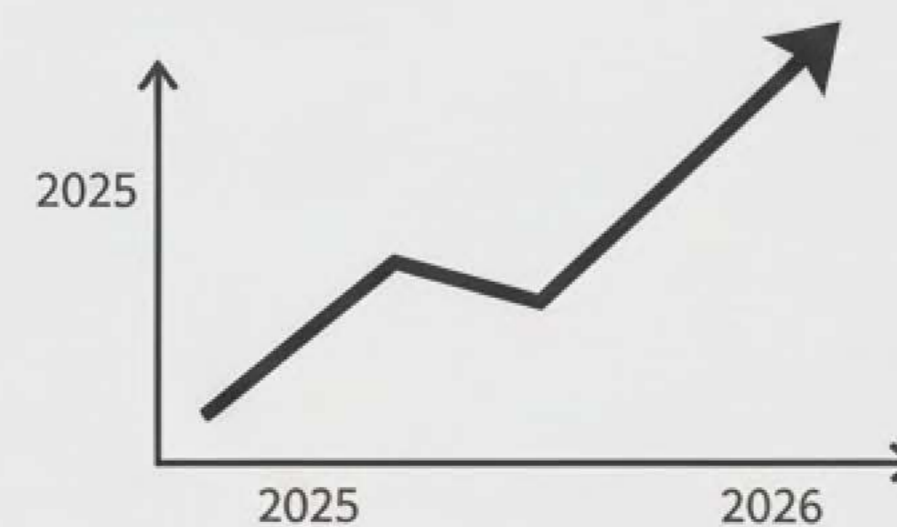
GOLD PRICE UP ↑
INFLATION ESCALATING



Gold = Inflation Indicator: When gold prices rise, it signals escalating inflation.



Example: Gold and silver rise due to interest rate cut expectations, while oil declines due to oversupply



COMMODITY PRODUCTION & ECONOMIC IMPACT



Production costs increase significantly
Commodity prices like oil, metals (copper, silver), & black pepper, agricultural products fluctuate accordingly.

DEEP IMPACT:

- Inflation reduces purchasing power
- Pushing commodity prices up to compensate
- Can lead to recession if inflation too high & consumer demand decreases



INVESTMENT BEHAVIOR OF FARMERS & PRODUCERS

In countries like Vietnam and India, gold is a popular safe-haven asset for farmers. When gold prices rise sharply (such as 64% in 2025), they may sell pepper to buy gold, increasing short-term supply and temporarily lowering prices, or hold onto their stock waiting for higher prices. The far-reaching impact: This creates supply and demand volatility, especially for pepper exports (Vietnam leads, exceeding \$1 billion in 2025), and could slow the recovery of the new crop (starting February 2026).

VIETNAM/INDIA - 2025




GLOBAL EXPORT - 2026

SUPPLY/DEMAND VOLATILITY



NEW CROP RECOVERY: Slow



UEBT
MEMBER
SOURCING[®]
WITH RESPECT



Sustainable Program

In addition to the sustainable programs that PTEXIM has implemented in the past 4 years, such as:

- Rainforest Alliance & Organic for Pepper
- UEBT & Organic for Cinnamon & Star anise



UEBT
MEMBER
SOURCING[®]
WITH RESPECT



Ptexim is implementing

Ginger

cultivation project according to

UEBT & ORGANIC standards:

Output



3,000

fresh MT /Year

Output



136.2

Ha

Evaluation
time



28 OCT

3 NOV


- Number of farming households: 79 farming households with a total area of 136.2 hectares
- Total output for 2 UEBT & ORGANIC projects: 3000 tons fresh ~ 600 tons dry.
- Evaluation time and expected certificate: November 28 – November 3



PTEXIM CORP



**UEBT
MEMBER
SOURCING[®]
WITH RESPECT**



Ptexim is implementing

Turmeric

UEBT & Organic turmeric project will be implemented in the fourth quarter of 2025 with an output of about 400 tons.



Output



400


MT /Year



PTEXIM CORP



UEBT
MEMBER
SOURCING[®]
WITH RESPECT



Ptexim is implementing ➡

Black Pepper

Grown for Good project for black pepper will be implemented in the 4th quarter with an output of over 500 tons / 1 year

Output



500
MT /Year



PTEXIM CORP





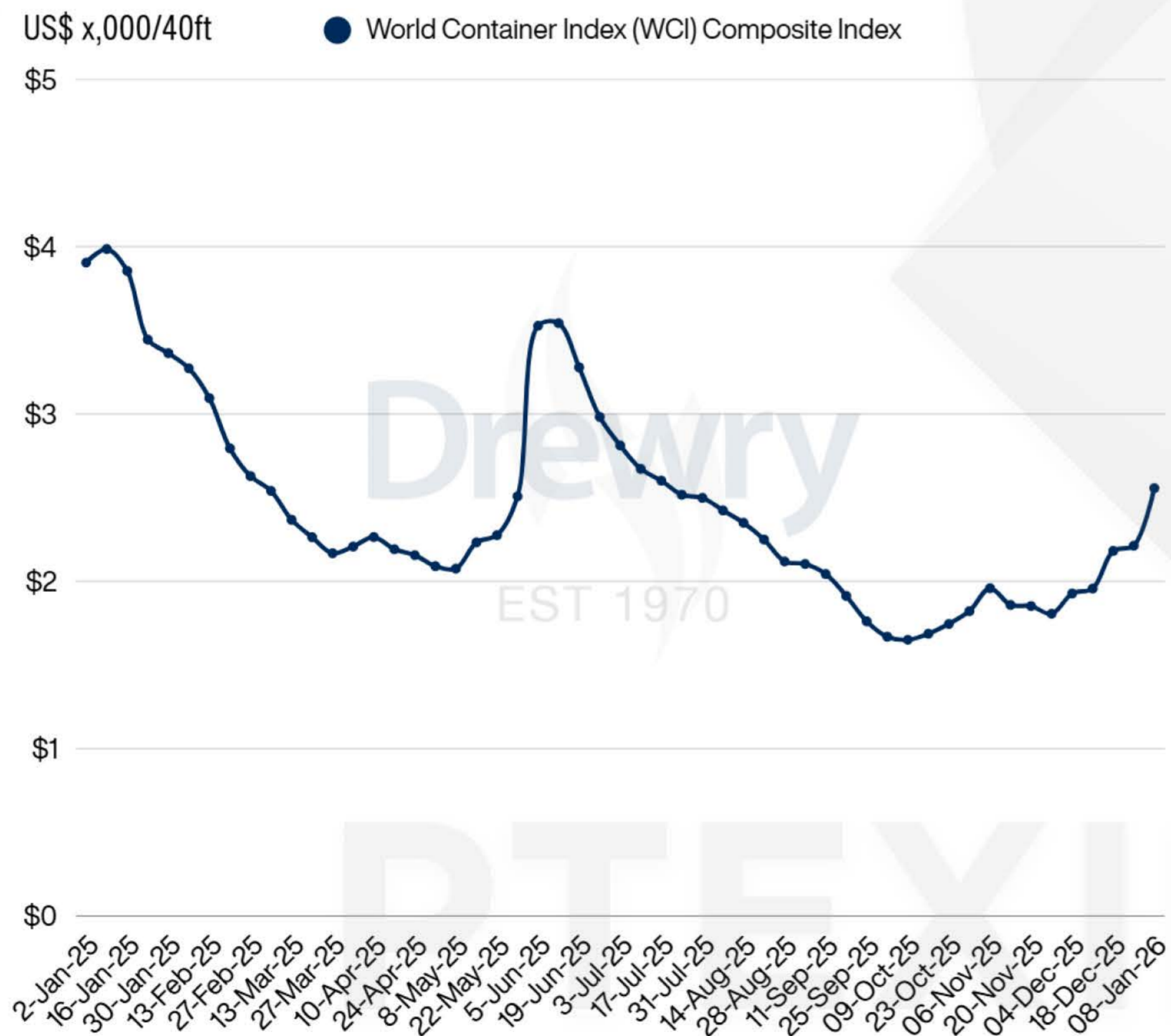
SHIPPING SITUATION

**Ocean Freight
Rates Spiked
Sharply**



Ocean Freight Rates Spiked Sharply In Drewry's 08 Jan 2026 Update, But The Report Itself Flags That The Move Looks Carrier-Driven (FAK Increases) And Potentially Short-Lived Because Capacity Is Rising While Demand Signals Are Soft.

Drewry's World Container Index
increased 16% to \$2,557 per 40ft
container this week.



- The Drewry World Container Index rose 16% to \$2,557 per 40ft container, with the main driver being rate hikes on Transpacific and Asia-Europe lanes.
- Europe-bound spot rates rose meaningfully: Shanghai-Genoa +13% to \$3,885 and Shanghai-Rotterdam +10% to \$2,840.
- The biggest jump was Transpacific: Shanghai-Los Angeles +26% to \$3,132 and Shanghai-New York +20% to \$3,957.
- The report attributes the Europe lane move to higher "FAK" (Freight All Kinds) rates pushed by carriers, indicating pricing actions rather than a clear demand shock.

Currency

The USD/VND exchange rate remains stable, causing no cost shock; Vietnam's pepper exports still benefit from high export prices and stable demand. VnExpress reported Jan 9, 2026: the dollar edged up against the dong at banks, while the “black market” rate was cited around 26,820 VND per USD.



2025

VIETNAM

CASSIA

EXPORTING

REPORT



PTEXIM CORP

PTEXIM RESEARCH

Cassia Exports Insight | December 2025

Rank	Country/Region	December 2025 (MT)	Market Share (%)	Notes
1	IN India	4,287	37.7%	+37.8% vs November
2	BD Bangladesh	1,149	10.1%	Strong growth
3	us United States	1,399	12.3%	+13.1% vs November
4	NL Netherlands	182	1.6%	+127.5% vs November
5	RU Russia	152	1.3%	(-20.4%) vs November



According to preliminary statistics from VPSA, in December 2025, Vietnam exported 11,366 tons of cinnamon, with a total export value of US\$27.6 million. Compared to the previous month, exports increased by 20.1% in volume and 19.4% in value, and compared to the same period in December 2024, export volume also increased by 18.3%, and value increased by 9.0%. Meanwhile, India continued to be the largest export market for Vietnamese cinnamon, accounting for 37.7% with 4,287 tons, an increase of 37.8% compared to the previous month. This was followed by the United States with 1,399 tons and Bangladesh with 1,149 tons.

Cassia Cinnamon

Market Analysis – 2025



120,295 MT

Export



YOY GROWTH

+2.2%

Volume Increase

DECEMBER VOLUME

11,366

Metric Tons

300.2 Mil \$

Turnover

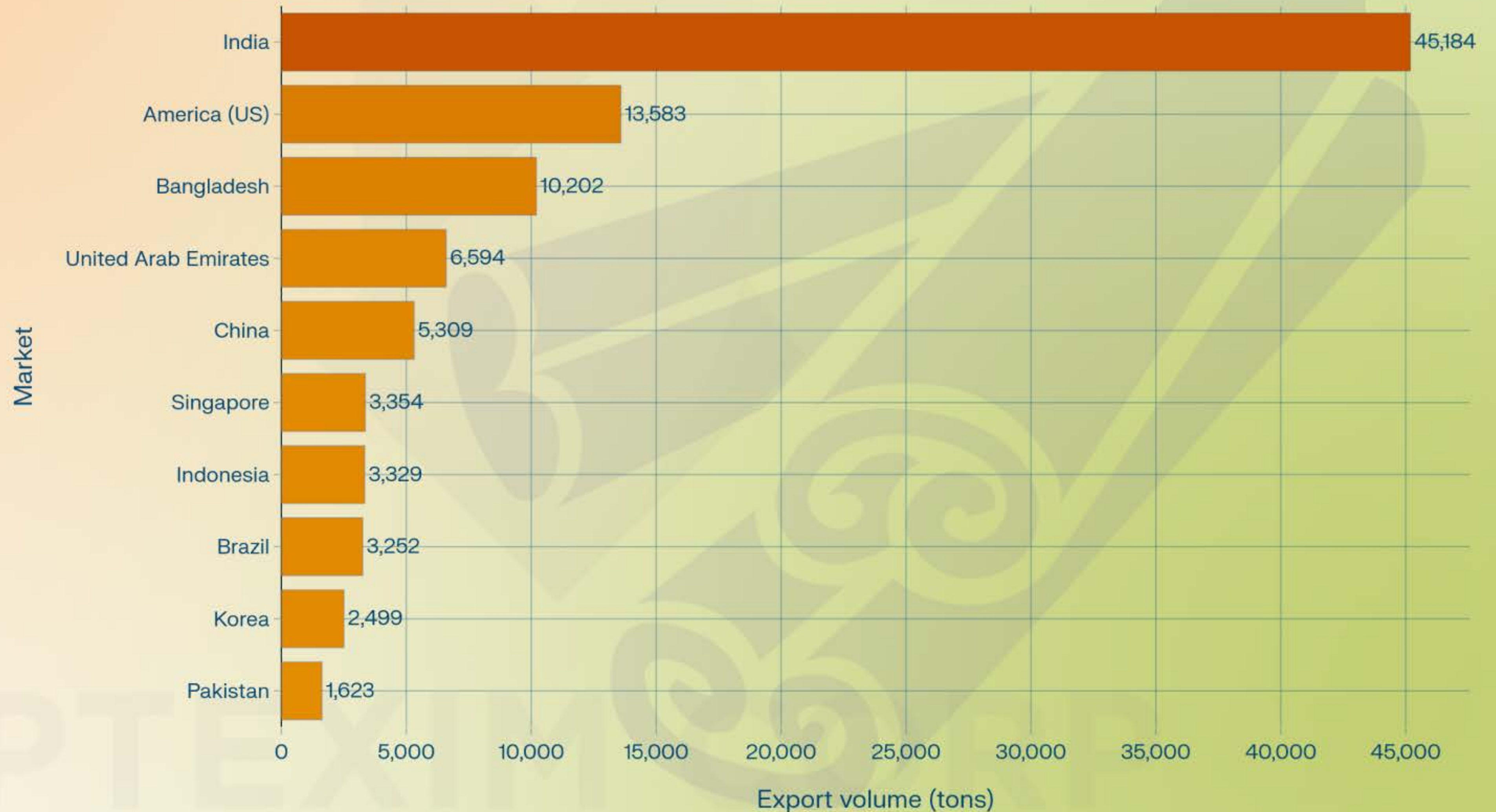


According to preliminary statistics from VPSA, in 2025, Vietnam exported 120,295 metric tons of cinnamon, with a total export value of US\$300.2 million. Compared to 2024, this represents a 20.4% increase in volume and a 9.4% increase in value, marking the highest export year ever for Vietnam's cinnamon industry in both quantity and value. India was Vietnam's largest cinnamon export market, reaching 45,184 tons, an increase of 25.9%, accounting for 37.6% of the market share. This was followed by the United States with 13,583 tons, an increase of 22.6%, accounting for 11.3% of the market share, and Bangladesh with 10,202 tons, an increase of 28.7%, accounting for 8.5% of the export market share.

Cassia Cinnamon Market Analysis - 2025

Vietnam Cassia Cinnamon Exports - Top 10 Markets (2025, volume)

India dominates with nearly half of total export volume





GUARANTEED LEAD

CONTENT

We Can Offer Cassia Products According To European And American Standards With Guaranteed LEAD Content Of 1ppm And 2ppm. COUMARIN 2000ppm Or 3000ppm. Metal Powder As KFDA Standard.

Please Contact For Further Demand For Cassia Stick / Cassia Split / Cassia Broken / Cassia Powder ...



1 PPM



2 PPM



10 PPM
Metal Powder



STANDARD

KFDA



PTEXIM CORP

PTEXIM RESEARCH

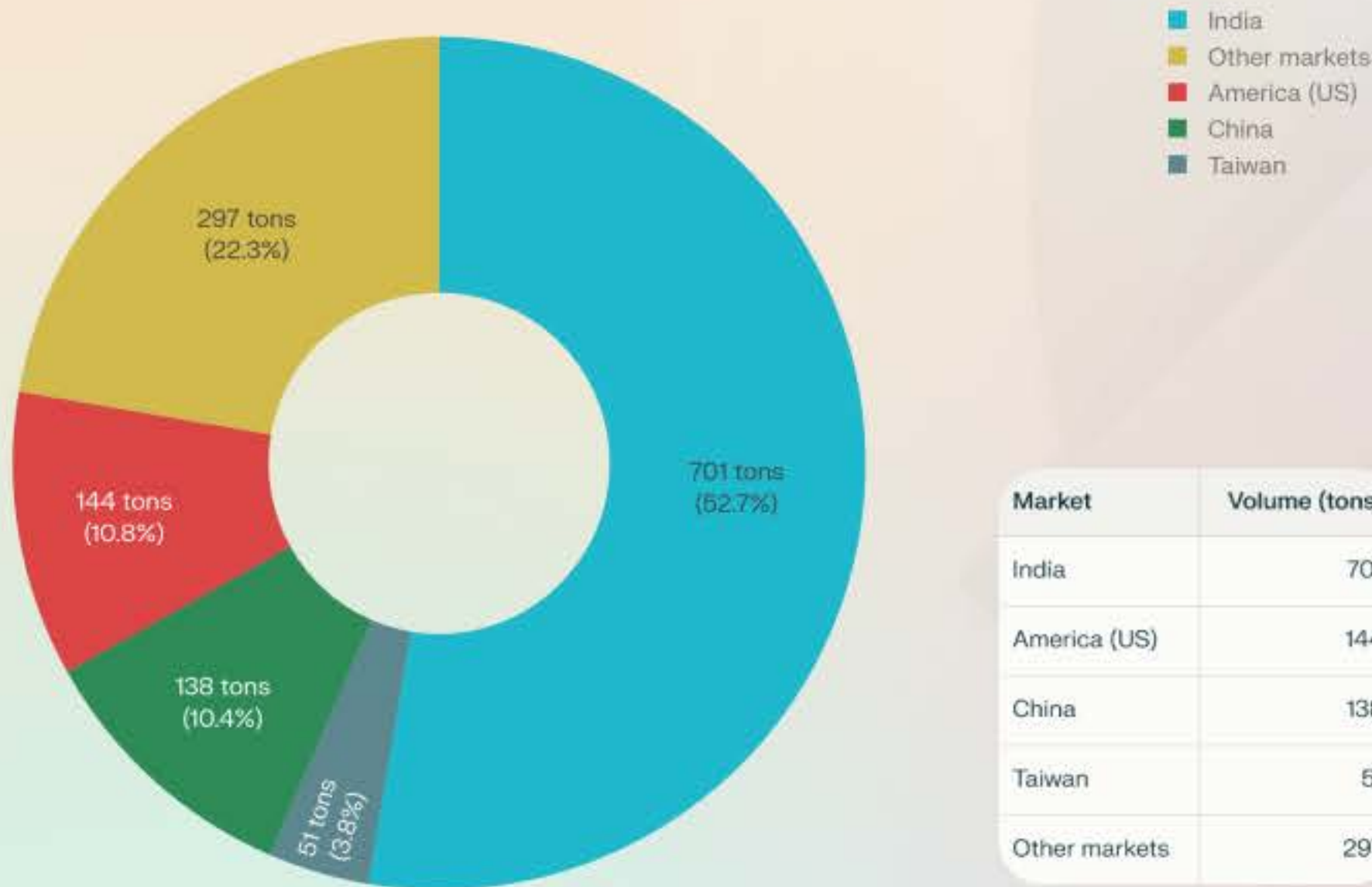
2025 STAR ANISE EXPORTING REPORT



STAR ANISE Exports Insight | December 2025

Vietnam Star Anise Exports - December 2025 Market Split (Volume)

India dominates with over half of total export volume



According to preliminary statistics from VPSA, in December 2025, Vietnam exported 1,331 tons of star anise, generating \$5.7 million in revenue. Compared to the previous month, export volume increased by 23.5%, revenue increased by 11.8%, but compared to the same period in December 2024, exports decreased by 21.9%. India, the United States, and China were the three largest export markets for Vietnamese star anise in December, with exports reaching 701 tons, 144 tons, and 138 tons respectively.

STAR ANISE

Market Analysis – 2025



2025 EXPORT VOLUME

14,307

Metric Tons

EXPORT VALUE

\$58.7M

2025 Total

YOY VOLUME

+2.2%

Growth vs 2024

YOY VALUE

-8.0%

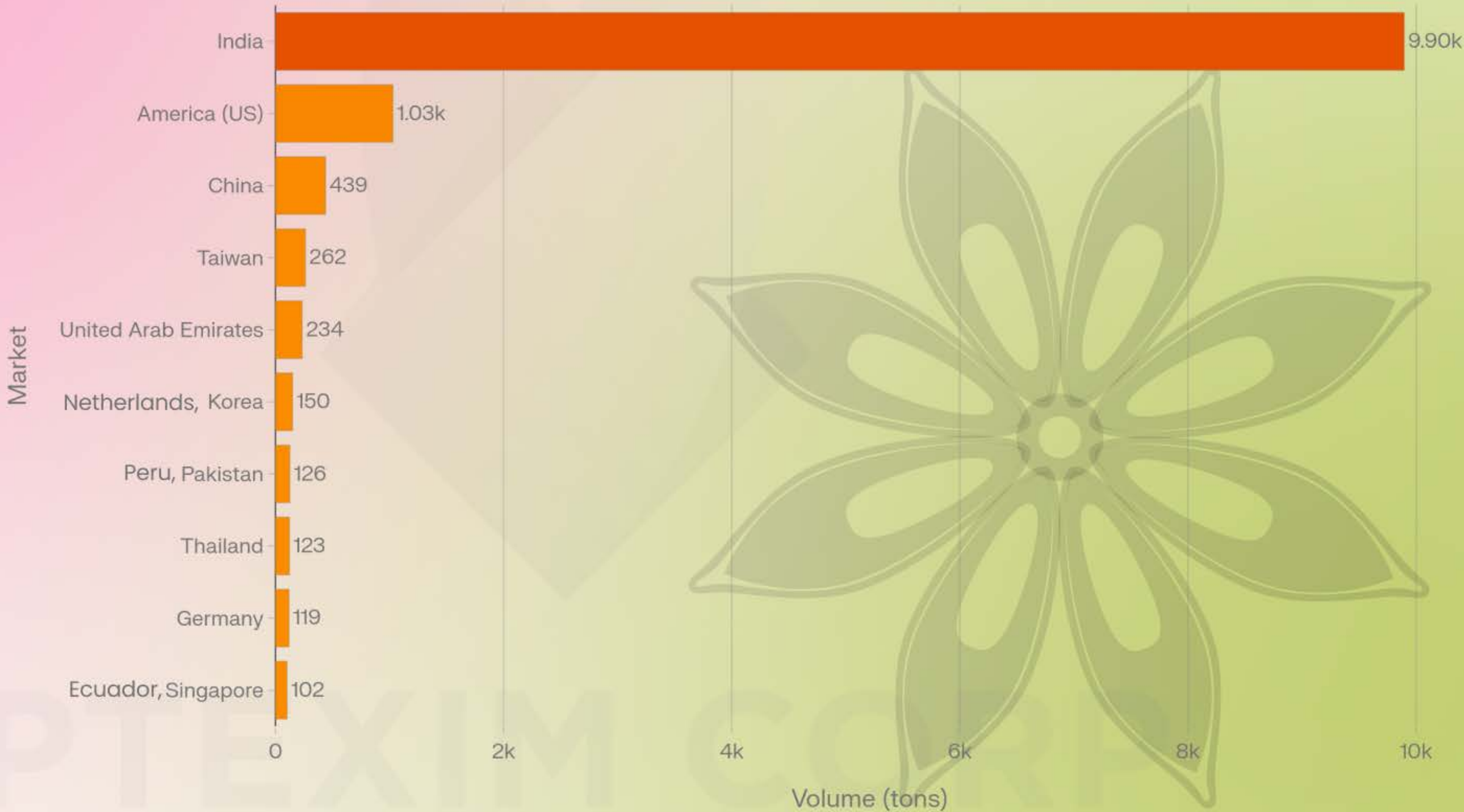
Price Pressure

According to preliminary statistics from VPSA, in 2025 Vietnam exported 14,307 tons of star anise, with a total export value of US\$58.7 million. Compared to 2024, the export volume increased by 2.2%, but the export value decreased by 8.0%, and compared to 2023, the export volume decreased by 3.6%. The leading export markets for Vietnamese star anise include: India, with 9,896 tons, an increase of 5.8% and accounting for 69.2% of the export market share. Next is the United States, with 1,030 tons, an increase of 82.9%, accounting for 7.2% of the market share.

**STAR
ANISE
Market
Analysis -
2025**

Vietnam Star Anise Exports - Top 10 Markets (2025, volume)

India dominates with nearly 90% of total export volume





We can offer Star anise with premium quality and ensure European standards for Pesticide/ Anthraquinone/ PAH... etc.





Please send us any request for Ginger Sliced/ Polished Ginger Finger/ Ginger Powder...



The market **uptrend** and **very limited raw material** offer available. Please contact for further demand for Turmeric Sliced/ Polished Turmeric Finger / Turmeric Powder ...



WHOLE PEPPER

NQ	☰ ITEM	FOB (USD/MT)	 EU MAINT	 NY/BAL
			PORT	
1	VBP 500 G/L FAQ	\$6.020	\$6.099	\$6.160
2	VBP 550 G/L FAQ	\$6.445	\$6.523	\$6.585
3	VBP 500 G/L Double Spiral Cleaned	\$6.534	\$6.612	\$6.674
4	VBP 550 G/L Double Spiral Cleaned	\$6.653	\$6.731	\$6.793
5	VBP 570 G/L Double ASTA	\$6.771	\$6.850	\$6.911
6	VBP 5MM Jumbo Size	\$6.995	\$7.073	\$7.135
7	White PEPPER 630 G/L DW	\$9.458	\$9.536	\$9.598
8	White PEPPER 630 G/L ASTA	\$9.497	\$9.576	\$9.637

STEAM
STERILIZED
PEPPER &
PESTICIDE
GUARANTEE
EU COMPLIANCE

				
	ITEM	FOB (USD/MT)	EU MAINT PORT	NY/BAL
NQ				
1	Steam Sterilized Pepper 500G/L	\$6.813	\$6.892	\$6.953
2	Steam Sterilized Pepper 550G/L	\$7.054	\$7.133	\$7.194
3	Steam Sterilized Pepper 570G/L	\$7.175	\$7.253	\$7.315
4	Steam Sterilized Pepper 5MM	\$7.296	\$7.375	\$7.436
5	Steam Sterilized White Pepper 630G/L	\$10.037	\$10.116	\$10.177

STEAM STERILIZED PEPPER – EU COMPLIANCE

6	Steam Sterilized Pepper 500G/L	\$6.993	\$7.072	\$7.133
7	Steam Sterilized Pepper 550G/L	\$7.234	\$7.313	\$7.374
8	Steam Sterilized Pepper 570G/L	\$7.355	\$7.433	\$7.495
9	Steam Sterilized Pepper 5MM	\$7.476	\$7.555	\$7.616
10	Steam Sterilized White Pepper 630G/L	\$10.217	\$10.296	\$10.357

PEPPER POWDER PESTICIDE GUARANTEE



GROUND STEAM STERILIZED BLACK PEPPER



1	- Half Cracked HTST black peppe 6 -> 8#;	\$7.860
2	- Granulate HTST black pepper 8 -> 12#;	\$7.787
4	- Table HTST black pepper 18 -> 28# ;	\$7.714
5	- Fine HTST black pepper 30 -> 34# ;	\$7.714
6	- Ground HTST black pepper 40 -> 100# ;	\$7.496

GROUND STEAM STERILIZED WHITE PEPPER

7	Ground HTST white pepper 40 > 100# ;	\$10.664
---	--------------------------------------	----------

Organic Black Pepper



NQ	ITEM	FOB (USD/MT)	EU MAINT PORT	NY/BAL
1	Organic Steam Sterilized Pepper 550G/L	\$9.170	\$9.249	\$9.310
2	Organic Steam Sterilized Pepper 570G/L	\$9.327	\$9.406	\$9.467
3	Organic Steam Sterilized White Pepper 630G/L	\$13.283	\$13.361	\$13.423

CASSIA (CINNAMON)



ITEM		FOB	NOTE
NO			
1	WHOLE CASSIA;	\$2.753	>4% VO
2	CASSIA SPLIT;	\$2.421	>3.5% VO
3	CASSIA BROKEN MACHINE CLEANED 2% VO;	\$1.875	>2% VO
4	CASSIA BROKEN MACHINE CLEANED 2.5% VO;	\$2.153	>2.5% VO
5	CASSIA BROKEN MACHINE CLEANED 3% VO;	\$2.390	>3% VO
6	CASSIA BROKEN MACHINE CLEANED 3.5% VO;	\$2.588	>3.5% VO
7	CASSIA BROKEN MACHINE CLEANED 4% VO;	\$2.866	>4% VO
8	CASSIA STICK ROLLED 90%;	\$4.364	>4% VO
9	CASSIA LONG STICK	\$4.166	>4% VO
10	CASSIA POWDER 1 - 1.5% VO;	\$1.479	1-1.5% VO
11	CASSIA POWDER 2% VO;	\$1.994	2% VO
12	CASSIA POWDER 2.5% VO;	\$2.192	2.5% VO
13	CASSIA POWDER 3% VO;	\$2.549	3% VO

CASSIA (CINNAMON) GUARANTEE LEAD & METAL POWDER



ITEM	FOB	NOTE
------	-----	------

CASSIA POWDER 2.5% VO	\$2.453	2.5% VO
CASSIA POWDER 3% VO	\$2.849	3% VO
CASSIA BROKEN MACHINE CLEANED 2.5% VO	\$2.353	2.5% VO
CASSIA BROKEN MACHINE CLEANED 3% VO	\$2.590	3% VO



10 ppm ↓

METAL POWDER



CASSIA (CINNAMON) GUARANTEE COUMARIN

ITEM	FOB	NOTE
------	-----	------

CASSIA POWDER 2.5% VO	\$2.292	2.5% VO
CASSIA POWDER 3% VO	\$2.649	3% VO
CASSIA BROKEN MACHINE CLEANED 2.5% VO	\$2.253	2.5% VO
CASSIA BROKEN MACHINE CLEANED 3% VO	\$2.490	3% VO

↓

1-2 ppm

LEAD CONTENT

 ↓



2000-3000 ppm


COUMARIN CONTENT





EU & US STANDARDS

CASSIA
(CINNAMON)
&
STAR ANISE

NQ			NOTE
	ITEM	FOB	
1	CASSIA POWDER STEAM STERILIZED 2.5% VO;	\$2.732	2.5% VC
2	CASSIA POWDER STEAM STERILIZED 3% VO;	\$3.125	3% VC
3	CASSIA BROKEN STEAM STERILIZED 2.5% VO;	\$2.838	2.5% VC
4	CASSIA BROKEN STEAM STERILIZED 3% VO;	\$3.048	3% VC

 **STAR ANISE**

NQ			NOTE
	ITEM	FOB	
1	STAR ANISE SPRING CROP	\$6.575	2.0cm, 80% up
2	STAR ANISE AUTUMN CROP;	\$6.972	2.5cm, 80% up
3	STAR ANISE SUNDRIED EU COMPLIANCE;	\$7.272	2.5cm, 80% up

TURMERIC GINGER



TURMERIC

NO	ITEM	FOB
1	TURMERIC FINGER;	\$2.005
2	POLISHED TURMERIC FINGER;	\$2.084
3	TURMERIC POWDER;	\$1.767
4	TURMERIC SLICE SUN DRIED;	\$1.569
5	WASHED TURMERIC SLICE SUN DRIED;	\$1.767
6	TURMERIC SLICE MACHINE DRIED;	\$2.203

GINGER

NO	ITEM	FOB
1	GINGER POWDER	\$3.074
2	GINGER SLICED	\$3.668
3	POLISHED GINGER FINGER	\$3.272

Organic Cassia



6	ORGANIC WHOLE CASSIA;	\$3.353
7	ORGANIC CASSIA SPLIT;	\$3.021
8	ORGANIC CASSIA BROKEN MACHINE CLEANED 3.5% VO;	\$3.188
9	ORGANIC CASSIA STICK ROLLED 90%;	\$4.964
10	ORGANIC CASSIA POWDER STEAM STERILIZED 3% VO;	\$3.648



OTHER HERBS & SPICES

NO	Product List	PTEXIM OFFER (\$/MT)
1	TURMERIC WHOLE (DOUBLE POLISH) FAQ	\$2,350
2	TURMERIC POWDER 2% CURCUMIN	\$2,260
3	TURMERIC POWDER 2.5% CURCUMIN	\$2,310
4	TURMERIC POWDER 3% CURCUMIN	\$2,625
5	CHILLI WHOLE S4 WITH STEM	\$2,525
6	CHILLI WHOLE S4 STEMLESS	\$3,100
7	CHILLI WHOLE S17 WITH STEM	\$2,325
8	CHILLI WHOLE S17 STEMLESS	\$2,950
9	CHILLI WHOLE S18 WITH STEM	\$2,150
10	CHILLI WHOLE S18 STEMLESS	\$2,750
11	CHILLI POWDER 100 ASTA (30-40000 SHU)	\$2,675
12	CHILLI POWDER 100 ASTA (50-60000 SHU)	\$2,775
13	CHILLI CRUSHED 20 TO 30000 SHU	\$3,265
14	CHILLI CRUSHED 30 TO 40000 SHU	\$3,095
15	CORIANDER SEEDS EAGLE SORTEX	\$1,700
16	CORIANDER POWDER	\$1,675
17	CUMIN SEEDS SORTEX	\$3,250
18	CUMIN POWDER 2% VO	\$3,000
19	FENNEL SEEDS SINGAPORE SORTEX	\$1,450
20	FENNEL SEEDS EUROPE SORTEX	\$1,925
21	FENNEL SEEDS GREEN SORTEX	\$2,350
22	FENNEL POWDER	\$1,600
23	FENUGREEK (METHI SEEDS)	\$1,025
24	FENUGREEK (METHI) POWDER	\$1,095



 **Hien, Nguyen Vu**
General Director

 **spices@ptexim.com.vn**

 **+84 90 22222 95**

 43 Street 17, Quarter 5, Binh Trung Ward, Ho Chi Minh City, Vietnam

PTEXIM CERTIFICATE



SUSTAINABLE PROGRAMME

Pepper
Cassia
Star Anise
Ginger
Turmeric



PTEXIM FACTORY



1. WHOLE SPICES FACTORY (Daklak Province, VN)



2. FOOD FACTORY (Ngai Giao Commune, HCMC, VN)



3. CASSIA & STAR ANISE FACTORY (Xuan Ai Commune, Lao Cai Province, VN)

Yearly Report

2025

Black Pepper